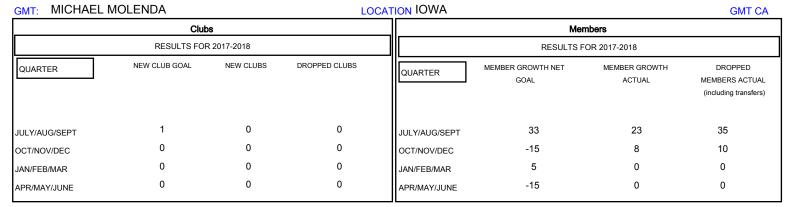
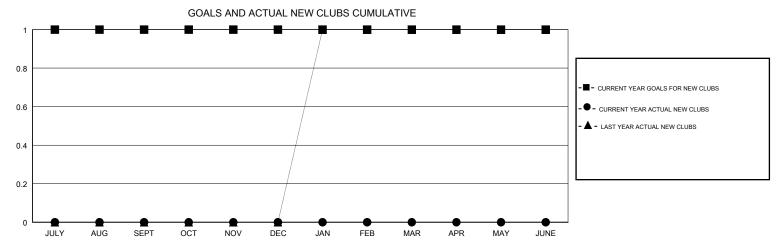


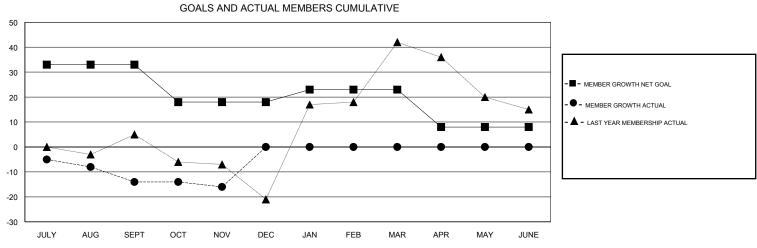
MONTHLY MEMBERSHIP PROGRESS REPORT

District 9 SE

Results as of: 11/30/2017







DROPPED CLUBS: 0 DROPPED MEMBERS		16 CLUBS OF 49 ADDED 1 OR MORE NEW MEMBERS	GENDER DISTRIBUTION MALE 825 (71.18%) FEMALE 334 (28.82%) Women Percentage Fiscal Year Goal: 29%	
DECEASED	8	CLICK HERE FOR CUMULATIVE MEMBERSHIP DATA	TOTAL FAMILY UNIT MEMBERS	235
CLUB CANCELLED	0			118
OTHER	37		FAMILY MEMBERS PAYING HALF DUES	110
TOTAL	45			